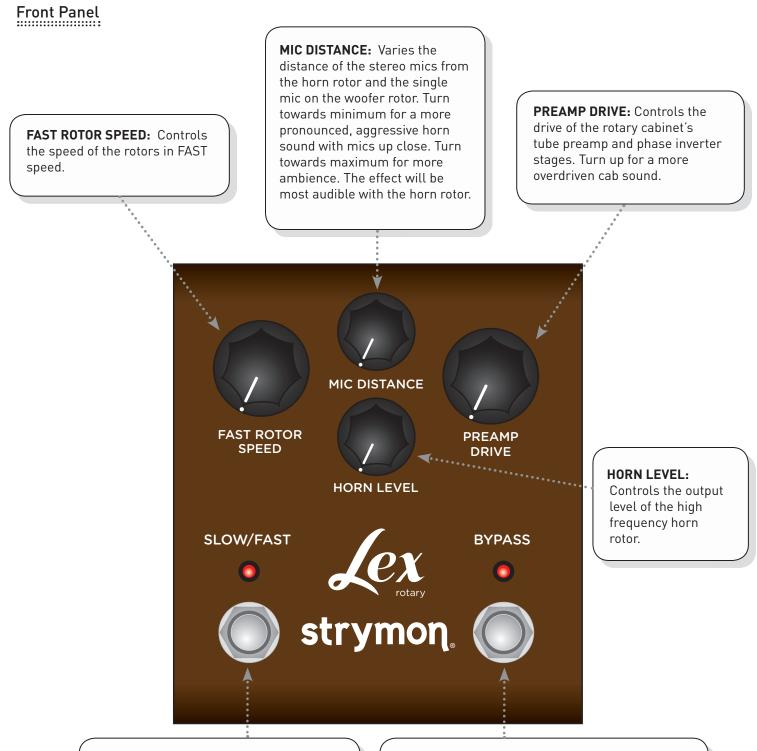
# USER MANUAL

e ex rotary





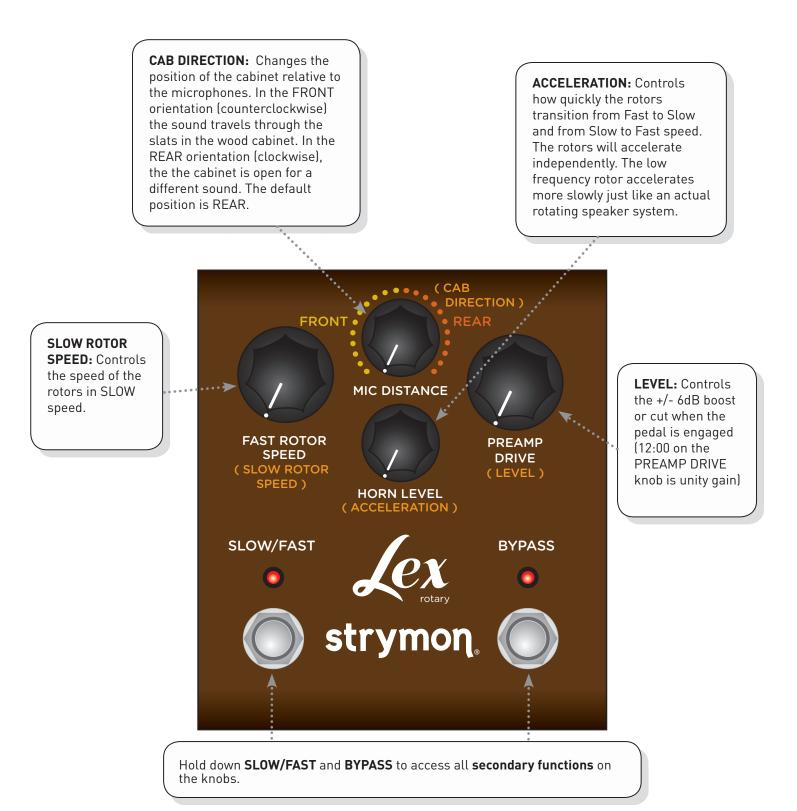
#### SLOW / FAST FOOTSWITCH:

Changes the motor speed from fast to slow. **HOLD** for **brake**.

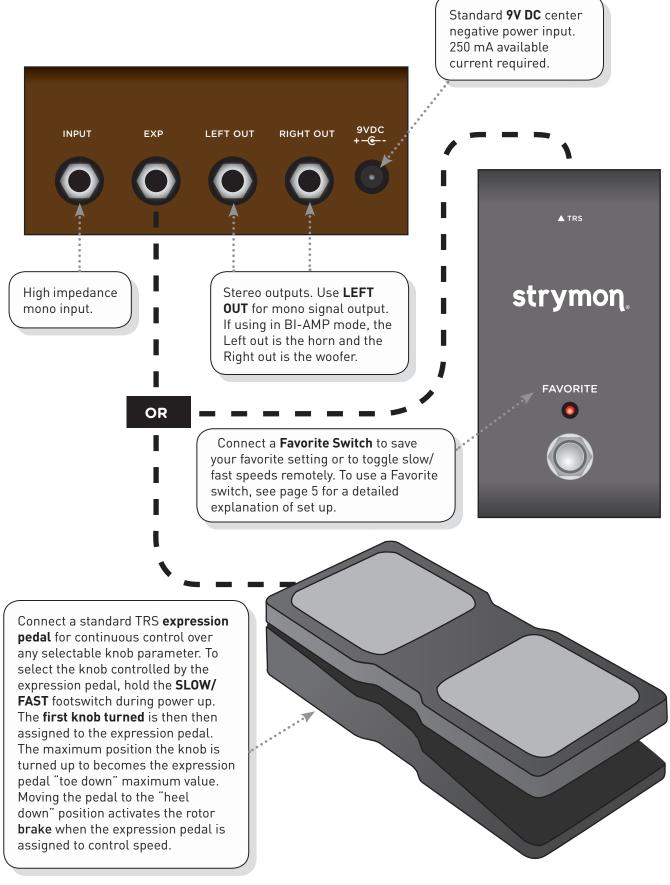
## **BYPASS FOOTSWITCH:**

Engages and disengages effect. Bypass mode is **true bypass**. LED on indicates that the effect is engaged.

# Secondary Functions



# Rear Panel



# Power up settings

**EXP INPUT ASSIGN:** Assigns the EXP pedal input jack to use an expression pedal or a Favorite switch. While holding both footswitches at power up, turn **FAST ROTOR SPEED** fully counterclockwise for use with an expression pedal. Turn knob fully clockwise for use with a Favorite Switch to save a favorite setting. Turn knob to the middle position to use a Favorite switch to toggle between FAST and SLOW rotor speeds. **CAB FILTER:** Tailors the cabinet filter for best use either in front of a guitar amplifier or a full range speaker system. While holding both footswitches at power up, turn **MIC DISTANCE** fully counterclockwise for use with a GUITAR AMP. Turn **MIC DISTANCE** fully clockwise for use with a FULL RANGE speaker system, e.g. studio monitors. Full range mode is also useful for direct recording.

**BI-AMP:** While holding both footswitches at power up, turn **PREAMP DRIVE** fully clockwise for Bi-Amp **ON**. When in BIAMP mode, the Left output is the horn signal and the Right output is the woofer signal. For Bi-Amp **OFF** (stereo mode), turn **PREAMP DRIVE** fully counterclockwise.



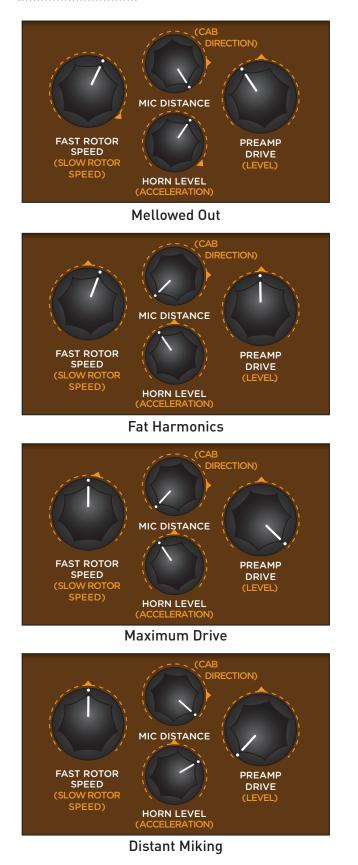
# Factory settings

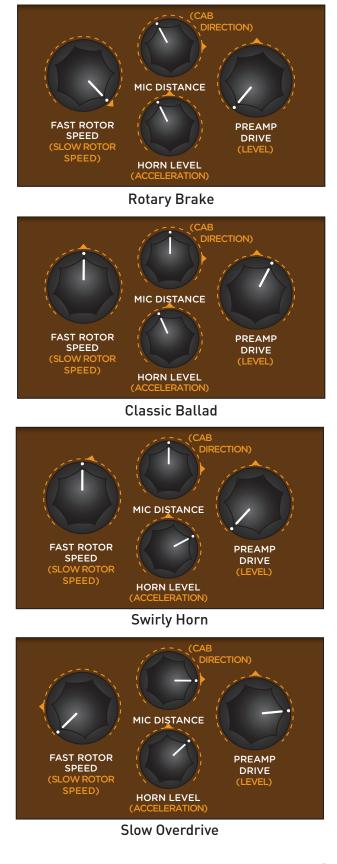
Secondary functions: Cab direction set to REAR. All other secondary functions set to 50% EXP input jack: Assigned to use an expression pedal and vary the SPEED from BRAKE to FAST BI-AMP MODE: OFF

**EXP INPUT ASSIGN:** Assigned to use an expression pedal **CAB FILTER:** Assigned to GUITAR AMP mode



# Sample Settings





## Features

- Hand crafted rotary algorithms for meticulous and nuanced recreations of rotary speaker systems
- Ultra Low Noise, high performance A/D and D/A Converters
- Premium analog front end and output section
- High Performance DSP
- Selectable cabinet orientation (front or rear facing)
- Fast and slow rotary speeds with independent horn and drum acceleration times
- Bi-amp output capability
- Stereo Output
- Expression pedal input with selectable control over any knob parameter
- Compatible with Favorite switch to save your favorite sound
- Remote switching of SLOW / FAST speeds with Favorite switch
- +/- 6dB level control
- SLOW / FAST footswitch with BRAKE feature
- Rugged & Lightweight Anodized Aluminum Chassis
- No-Nonsense User Interface
- True Bypass (electromechanical relay switching)

## Specifications

| Input Impedance    | 1Meg Ohm  |
|--------------------|---|
| Output Impedance   | 100 Ohm   |
| Signal to Noise    | 110 dB  |
| A/D & D/A          | 24-bit 96kHz                                    |
| Frequency Response | 20Hz to 20kHz                                   |
| Max Input Level    | +8dBu   |
| DSP performance    | 1596 MegaFLOPS                                  |
| Bypass Switching   | True Bypass (electromechanical relay switching) |
| Dimensions         | 4.5" deep x 4" wide x 1.75" tall                |

# Power Supply

Input Voltage Required Current 9VDC Center Negative 250mA

## Strymon Non-Transferrable Limited Warranty

## Warranty

Strymon warrants the product to be free from defects in material and workmanship for a period of one (1) year from the original date of purchase. If the product fails within the warranty period, Strymon will repair or, at our discretion, replace the product at no cost to the original purchaser.

## Exclusions

This warranty covers defects in manufacturing discovered while using this product as recommended by Strymon. This warranty does not cover loss or theft, nor does the coverage extend to damage caused by misuse, abuse, unauthorized modification, improper storage, lightning, or natural disasters.

## Limits of Liability

In the case of malfunction, the purchaser's sole recourse shall be repair or replacement, as described in the preceding paragraphs. Strymon will not be held liable to any party for damages that result from the failure of this product. Damages excluded include, but are not limited to, the following: lost profits, lost savings, damage to other equipment, and incidental or consequential damages arising from the use, or inability to use this product. In no event will Strymon be liable for more than the amount of the purchase price, not to exceed the current retail price of the product. Strymon disclaims any other warranties, express or implied. By using the product, the user accepts all terms herein.

## How to Obtain Service Under this Warranty

For North American customers: Contact Strymon through our website at http://www.strymon.net/support for Return Authorization and information. Proof of original ownership may be required in the form of a purchase receipt.

For International Customers: Contact the Strymon dealer from which the product was purchased from in order to arrange warranty repair service.

Strymon<sup>®</sup> is a division of Damage Control<sup>®</sup>, LLC.